

ANGPTL2 antibody

Product Information

Catalog No.: FNab00397

Size: 100μg Form: liquid

Purification: Immunogen affinity purified

Purity: ≥95% as determined by SDS-PAGE

Host: Rabbit

Clonality: polyclonal

Clone ID: None IsoType: IgG

Storage: PBS with 0.02% sodium azide and 50% glycerol pH 7.3, -20°C for 12

months(Avoid repeated freeze / thaw cycles.)

Background

Induces sprouting in endothelial cells through an autocrine and paracrine action.

Immunogen information

Immunogen: angiopoietin-like 2

Synonyms: Angiopoietin-related protein 2|Angiopoietin-like protein

2|ANGPTL2|ARP2

Observed MW: 57 kDa

Uniprot ID: Q9UKU9

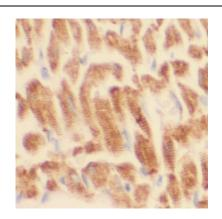
Application

Reactivity: Human, Mouse, Rat Tested Application: ELISA, WB, IHC, IP

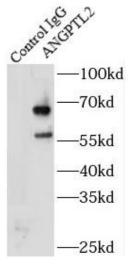
Recommended dilution: WB: 1:500-1:5000; IHC: 1:200-1:2000; IP: 1:20-1:200

Image:

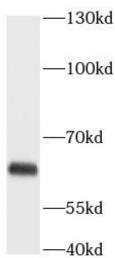




Immunohistochemistry of paraffin-embedded human heart using FNab00397(ANGPTL2 antibody) at dilution of 1:50



IP Result of anti-ANGPTL2 (IP:FNab00397, 4ug; Detection:FNab00397 1:500) with mouse testis tissue lysate 4800ug.



mouse small intestine tissue were subjected to SDS PAGE followed by western blot with FNab00397(ANGPTL2 antibody) at dilution of 1:500