ABclonal www.abclonal.com

Recombinant Human CSF-1/M-CSF Protein

Catalog No.: RP01221 Recombinant 1 Publications

Sequence Information

Species Gene ID Swiss Prot HEK293 cells 1435 P09603-1

Tags

C-His

Synonyms

CSF1;CSF-1;MCSF

Product Information

Source Purification
HEK293 cells > 95% by SDS-

PAGE.

Endotoxin

 $< 0.1 \; \text{EU/}\mu\text{g}$ of the protein by LAL method.

Formulation

Lyophilized from a 0.22 µm filtered solution of PBS, pH 7.4.Contact us for customized product form or formulation.

Reconstitution

Centrifuge the vial before opening. Reconstitute to a concentration of 0.1-0.5 mg/mL in sterile distilled water. Avoid vortex or vigorously pipetting the protein. For long term storage, it is recommended to add a carrier protein or stablizer (e.g. 0.1% BSA, 5% HSA, 10% FBS or 5% Trehalose), and aliquot the reconstituted protein solution to minimize free-thaw cycles.

Contact

www.abclonal.com

Background

Basic Information

Description

Recombinant Human CSF-1/M-CSF Protein is produced by HEK293 cells expression system. The target protein is expressed with sequence (Glu33-Arg255) of human M-CSF/CSF-1 (Accession #NP_000748.3) fused with a 6×His tag at the C-terminus.

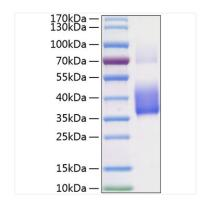
Bio-Activity

1.Measured by its binding ability in a functional ELISA. Immobilized Human CSF1 at 1µg/mL (100 µL/well) can bind Human CSF1R with a linear range of 0.01-7.8 ng/mL.|2.Measured in a cell proliferation assay using M-NFS-60 mouse myelogenous leukemia lymphoblast cells. The ED₅₀ for this effect is typically 1.53-6.14 ng/mL, corresponding to a specific activity of 1.63×10 ⁵-6.53×10⁵units/mg.

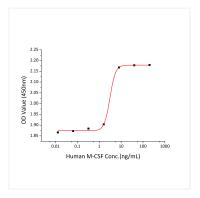
Storage

Store at -20°C. Store the lyophilized protein at -20°C to -80 °C up to 1 year from the date of receipt.
 After reconstitution, the protein solution is stable at -20°C for 3 months, at 2-8°C for up to 1 week. Avoid repeated freeze/thaw cycles.

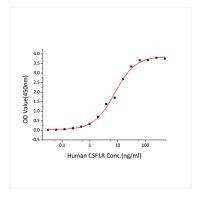
Validation Data



Recombinant Human CSF-1/M-CSF Protein was determined by SDS-PAGE with Coomassie Blue, showing a band at 36-45 kDa.



Recombinant Human M-CSF promotes the proliferation of M-NFS-60 mouse myelogenous leukemia lymphoblast cells. The ED $_{50}$ for this effect is typically 1.53-6.14 ng/mL, corresponding to a specific activity of $1.63 \times 10^5 - 6.53 \times 10^5$ units/mg.



Immobilized Human CSF1 at $1\mu g/mL$ (100 $\mu L/well$) can bind Human CSF1R with a linear range of 0.01-7.8 ng/mL.